# Walter and Elise Haas Fund 2022 Grantee Perception Report - For Publication

Generated on November 16, 2022



675 Massachusetts Avenue 7th Floor Cambridge, MA 02139 617-492-0800

131 Steuart Street
Suite 501
San Francisco, CA 94105
415-391-3070

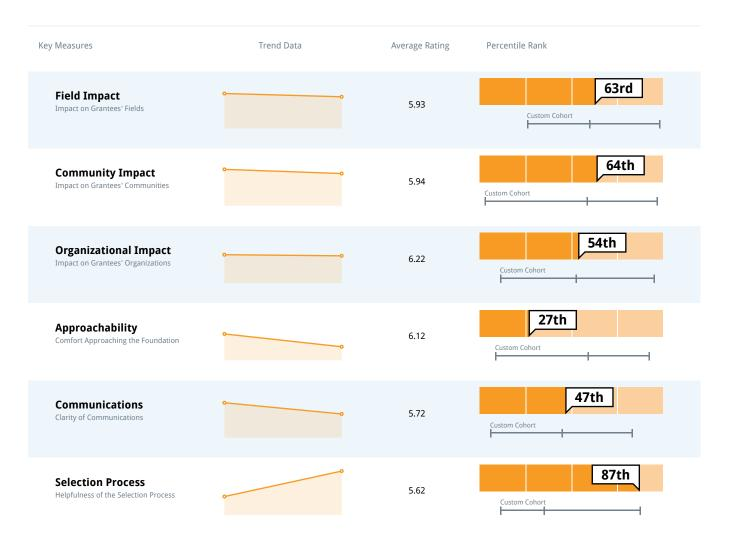
cep.org

Key Ratings Summary	1
Survey Population	3
Comparative Cohorts	4
Grantmaking Characteristics	6
Impact on and Understanding of Grantees' Fields	8
Advancing Knowledge and Public Policy	9
Impact on and Understanding of Grantees' Local Communities	10
Impact on and Understanding of Grantees' Organizations	11
Grantee Challenges	12
Non-Monetary Assistance	13
Funder-Grantee Relationships	14
Interaction Patterns	16
Communication	18
Funder Response to Current Challenges	20
Contextual Understanding	21
Grant Processes	22
Selection Process	23
Reporting and Evaluation Process	25
Reporting Process	26
Evaluation Process	28
Dollar Return and Time Spent on Processes	29
Time Spent on Selection Process	30
Time Spent on Reporting and Evaluation Process	31
Customized Questions	32
COVID-19	33
Justice, Equity, Diversity, and Inclusion	34
Online Grants Portal	35
Grantmaking Characteristics	36

Contextual Data	. 37
Grantee Characteristics	. 39
Funder Characteristics	. 41
Justice, Equity, Diversity, Inclusion and Grantee Demographics	. 42
Primary Beneficiary of Grant	. 44
Respondent Demographics	. 46
Respondent Job Title	. 50
Additional Survey Information	. 51
About CEP and Contact Information	. 54

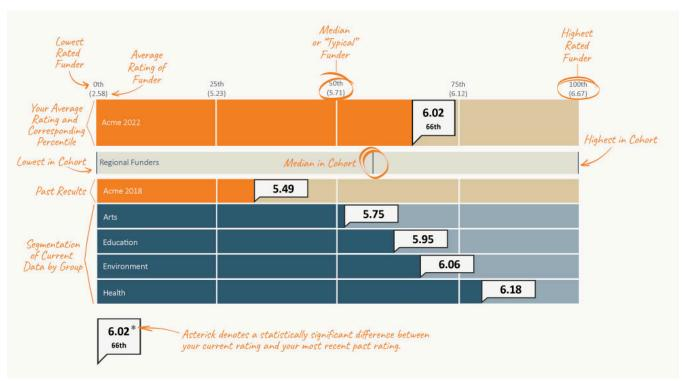
#### **Key Ratings Summary**

The following chart highlights a selection of your key results. Each of these data points corresponds to an individual survey measure that is displayed with additional detail in the subsequent pages of this report.



#### **Interpreting Your Charts**

Many of the charts in this report are shown in this format. See below for an explanation of the chart elements.



Missing data: Selected grantee ratings are not displayed in this report due to changes in the survey instrument, or when a question received fewer than ten responses.

## **Survey Population**

Survey	Survey Fielded	Survey Population	Number of Responses Received	Survey Response Rate
Haas Sr 2022	February and March 2022	329	206	63%
Haas Sr 2017	September and October 2017	353	222	63%
Survey Year				Year of Active Grants
Haas Sr 2022				2021
Haas Sr 2017				2016
Haas Sr 2012				2011
				20.1

Throughout this report, Walter and Elise Haas Fund's survey results are compared to CEP's broader dataset of more than 40,000 grantees built up over more than a decade of grantee surveys of more than 350 funders. The full list of participating funders can be found at https://cep.org/gpr-participants/.

In order to protect the confidentiality of respondents results are not shown when CEP received fewer than ten responses to a specific question.

# **Comparative Cohorts**

#### **Customized Cohort**

Haas Sr selected a set of 14 funders to create a smaller comparison group that more closely resembles Haas Sr in scale and scope.

usto		

Evelyn and Walter Haas, Jr. Fund
Kenneth Rainin Foundation
May and Stanley Smith Charitable Trust
Pisces Foundation
Rogers Family Foundation
Sobrato Family Foundation
Stuart Foundation
Stupski Foundation
The Grove Foundation
The Jim Joseph Foundation
The Libra Foundation
Tipping Point Community
Walter and Elise Haas Fund
Y & H Soda Foundation

#### **Standard Cohorts**

CEP also included 19 standard cohorts to allow for comparisons to a variety of different types of funders.

#### **Strategy Cohorts**

Cohort Name	Count	Description
Small Grant Providers	37	Funders with median grant size of \$20K or less
Large Grant Providers	99	Funders with median grant size of \$200K or more
High Touch Funders	38	Funders for which a majority of grantees report having contact with their primary contact monthly or more often
Intensive Non-Monetary Assistance Providers	36	Funders that provide at least 30% of grantees with comprehensive or field-focused assistance as defined by CEP
Proactive Grantmakers	103	Funders that make at least 90% of grants by invitation only
Responsive Grantmakers	99	Funders that make at most 10% of grants by invitation only
Intermediary Funders	36	Funders that primarily regrant philanthropic dollars
International Funders	62	Funders that fund outside of their own country
European Funders	28	Funders that are headquartered in Europe

#### **Annual Giving Cohorts**

Cohort Name	Count	Description
Funders Giving Less Than \$5 Million	61	Funders with annual giving of less than \$5 million
Funders Giving \$50 Million or More	83	Funders with annual giving of \$50 million or more

#### **Foundation Type Cohorts**

Cohort Name	Count	Description
Private Foundations	163	All private foundations in the GPR dataset
Family Foundations	78	All family foundations in the GPR dataset
Community Foundations	41	All community foundations in the GPR dataset
Health Conversion Foundations	31	All health conversation foundations in the GPR dataset
Corporate Foundations	23	All corporate foundations in the GPR dataset

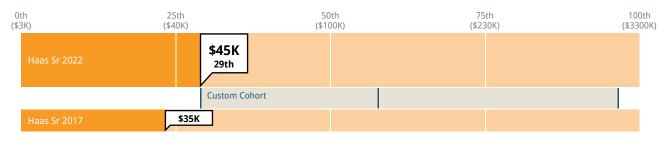
#### **Other Cohorts**

Cohort Name	Count	Description
Funders Outside the United States	45	Funders that are primarily based outside the United States
Recently Established Foundations	24	Funders that were established in 2000 or later
Funders Surveyed During COVID-19	98	Funders who surveyed grantees during COVID-19 (GPR only)

#### **Grantmaking Characteristics**

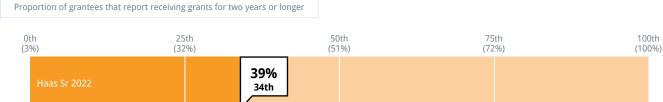
Foundations make different choices about the ways they organize themselves, structure their grants, and the types of grantees they support. The following charts and tables show some of these important characteristics. The information is based on self-reported data from funders and grantees, and further detail is available in the Contextual Data section of this report.

#### **Median Grant Size**



Cohort: Custom Cohort Past results: on Subgroup: None

#### **Proportion of Multi-year Grants**



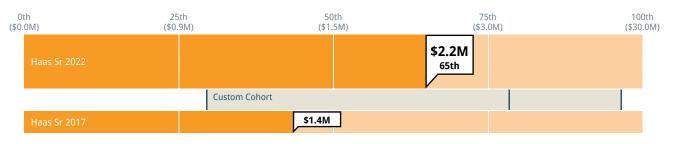
Custom Cohort

Haas Sr 2017

40%

Cohort: Custom Cohort Past results: on Subgroup: None

#### **Median Organizational Budget**

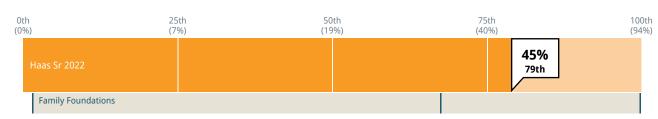


Selected Cohort: Custom Cohort						
Grant History	Haas Sr 2022	Haas Sr 2017	Average Funder	Custom Cohort		
Percentage of first-time grants	20%	17%	29%	22%		

Selected Cohort: Custom Cohort					
Program Staff Load	Haas Sr 2022	Haas Sr 2017	Median Funder	Custom Cohort	
Dollars awarded per program full-time employee	\$1.7M	\$1.2M	\$2.7M	\$2.8M	
Applications per program full-time employee	31	39	26	18	
Active grants per program full-time employee	89	38	32	32	

#### **Proportion of Unrestricted Funding**

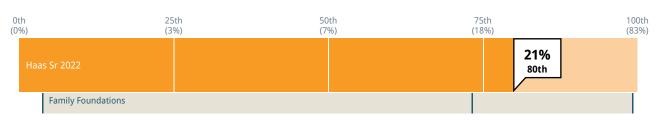
Proportion of grantees responding 'No, this funding was not restricted to a specific use (e.g. general operating, core support)'



Cohort: Family Foundations Past results: on Subgroup: None

#### Proportion of grantees receiving multi-year unrestricted grants

Proportion of grantees that report receiving grants for two years or longer and who report receiving general operating support funding that was not restricted to a specific use.



Cohort: Family Foundations Past results: on Subgroup: None

## **Impact on and Understanding of Grantees' Fields**

#### Overall, how would you rate the Fund's impact on your field?



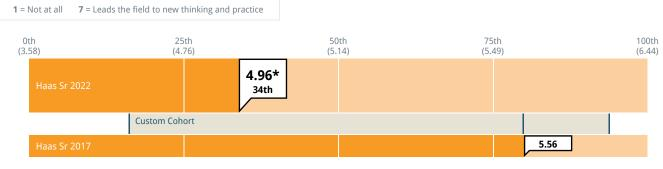
Cohort: Custom Cohort Past results: on Subgroup: None

#### How well does the Fund understand the field in which you work?



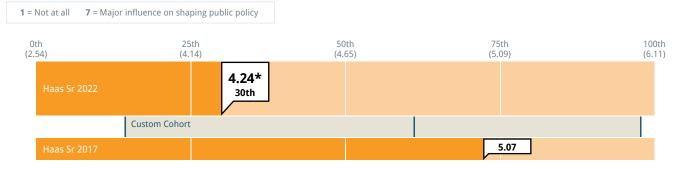
## **Advancing Knowledge and Public Policy**

#### To what extent has the Fund advanced the state of knowledge in your field?



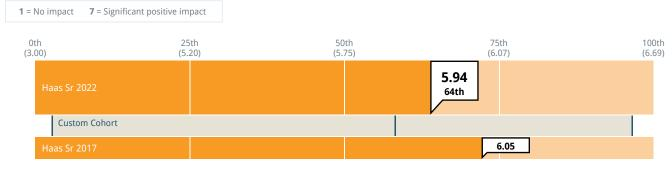
Cohort: Custom Cohort Past results: on Subgroup: None

#### To what extent has the Fund affected public policy in your field?



#### **Impact on and Understanding of Grantees' Local Communities**

#### Overall, how would you rate the Fund's impact on your local community?



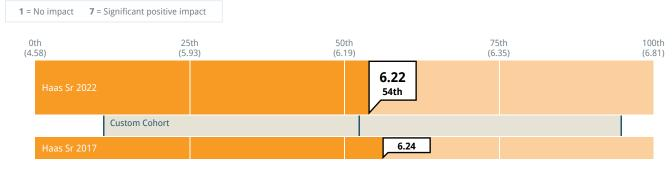
Cohort: Custom Cohort Past results: on Subgroup: None

#### How well does the Fund understand the local community in which you work?



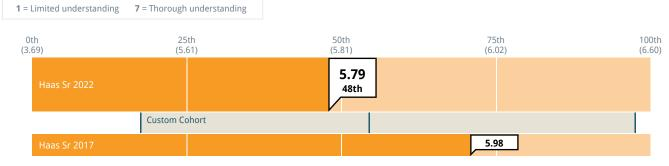
## **Impact on and Understanding of Grantees' Organizations**

#### Overall, how would you rate the Fund's impact on your organization?



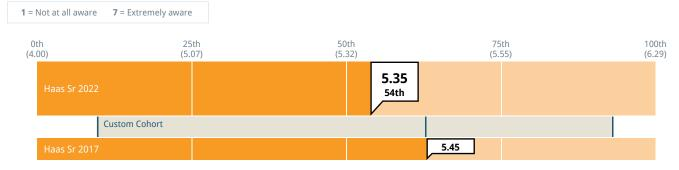
Cohort: Custom Cohort Past results: on Subgroup: None

#### How well does the Fund understand your organization's strategy and goals?



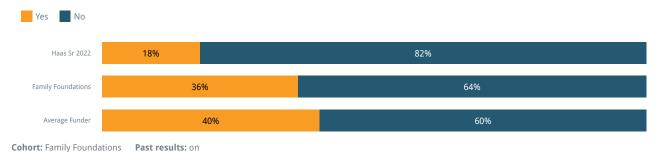
# **Grantee Challenges**

#### How aware is the Fund of the challenges that your organization is facing?



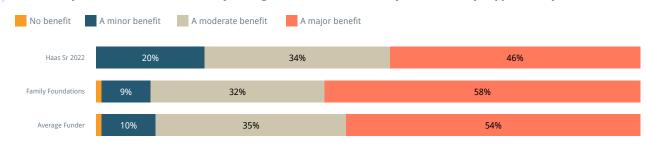
#### **Non-Monetary Assistance**

#### Did you receive any non-monetary support from the Fund during this grant period?



Please note that the following question was only asked of respondents who indicated "yes" to receiving non-monetary support in the previous question.

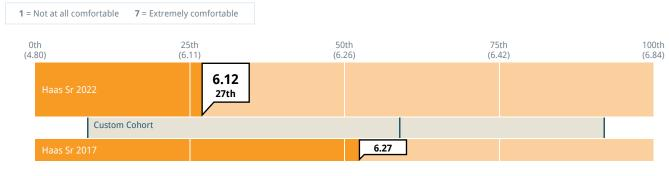
#### How would you describe the benefit - to your organization or work - of any non-monetary support that you received?



Cohort: Family Foundations Past results: on

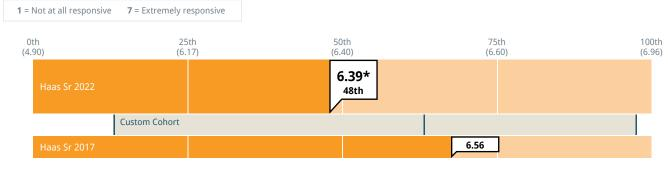
#### **Funder-Grantee Relationships**

#### How comfortable do you feel approaching the Fund if a problem arises?



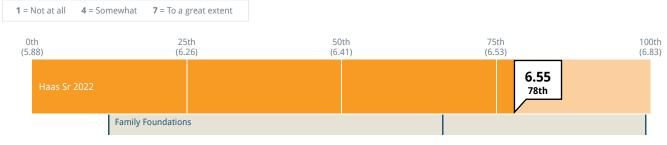
Cohort: Custom Cohort Past results: on Subgroup: None

#### Overall, how responsive was Fund staff?



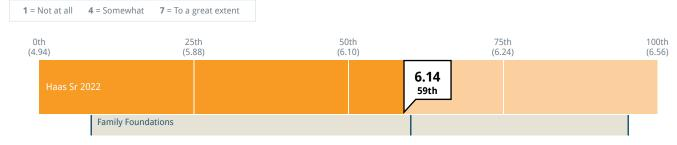
Cohort: Custom Cohort Past results: on Subgroup: None

#### To what extent did the Fund exhibit trust in your organization's staff during this grant?



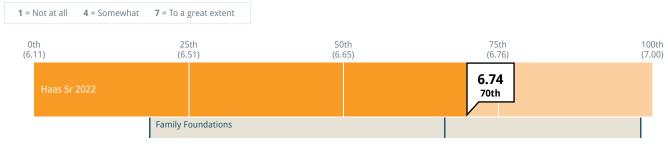
Cohort: Family Foundations Past results: on Subgroup: None

#### To what extent did the Fund exhibit candor about the Fund's perspectives on your work during this grant?

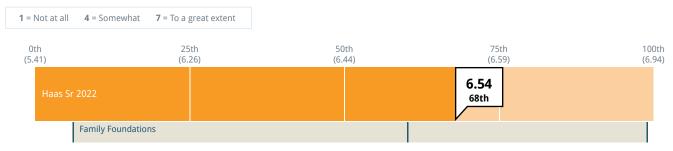


Cohort: Family Foundations Past results: on Subgroup: None

#### To what extent did the Fund exhibit respectful interaction during this grant?

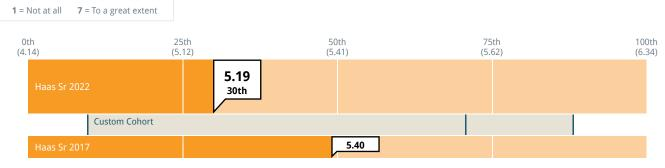


#### To what extent did the Fund exhibit compassion for those affected by your work during this grant?



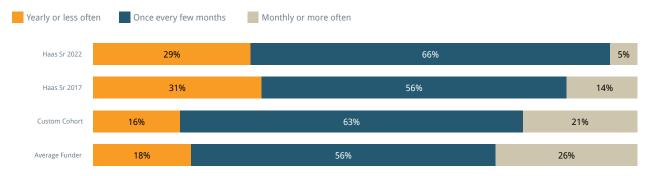
Cohort: Family Foundations Past results: on Subgroup: None

#### To what extent is the Fund open to ideas from grantees about its strategy?



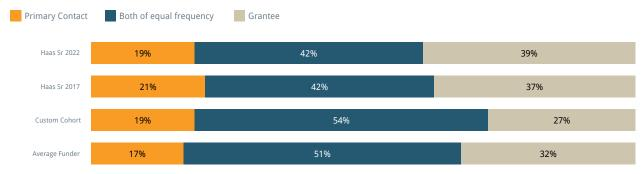
#### **Interaction Patterns**

#### How often do/did you have contact with your primary contact during this grant?



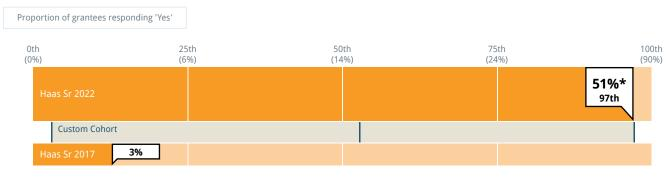
Cohort: Custom Cohort Past results: on

#### Who most frequently initiated the contact you had with your primary contact during this grant?



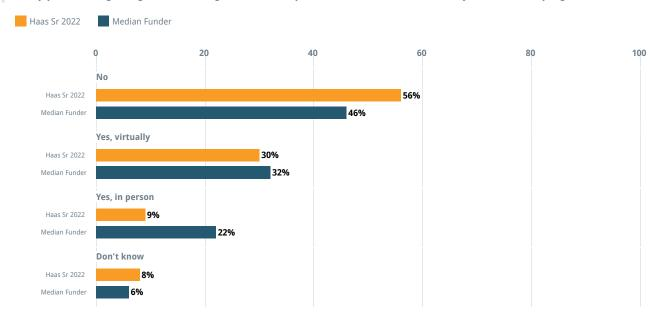
Cohort: Custom Cohort Past results: on

#### Has your main contact at the Fund changed in the past six months?



The following questions were recently added to the grantee survey and only represent comparative data from 25 funders.

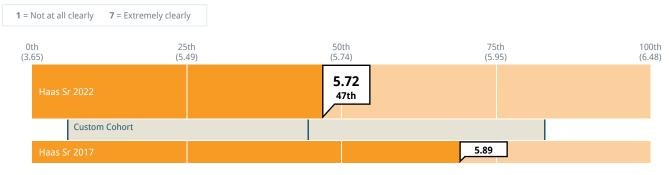
#### At any point during this grant, including the selection process, did the Fund staff visit your offices or programs?



Cohort: None Past results: on

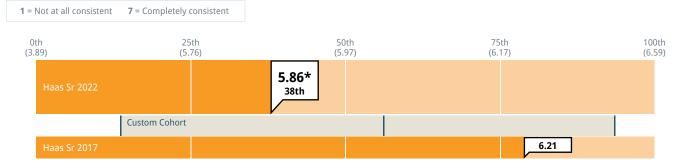
#### Communication

#### How clearly has the Fund communicated its goals and strategy to you?



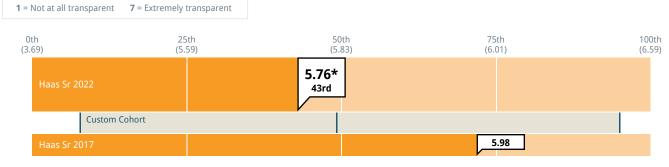
Cohort: Custom Cohort Past results: on Subgroup: None

# How consistent was the information provided by different communication resources, both personal and written, that you used to learn about the Fund?

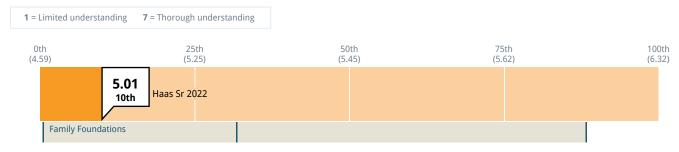


Cohort: Custom Cohort Past results: on Subgroup: None

#### Overall, how transparent is the Fund with your organization?



#### How well do you understand the way in which the work funded by this grant fits into the Fund's broader efforts?

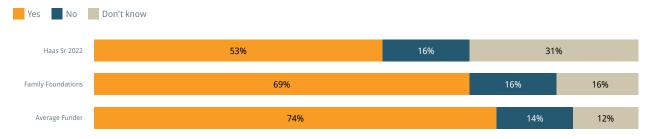


Cohort: Family Foundations Past results: on Subgroup: None

#### **Funder Response to Current Challenges**

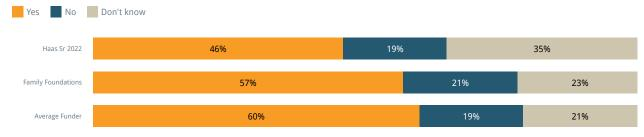
The subsequent questions were recently added to the grantee survey and depict data from 50-75 funders in CEP's dataset.

#### Are you aware of any action the Fund has taken in response to the COVID-19 pandemic?



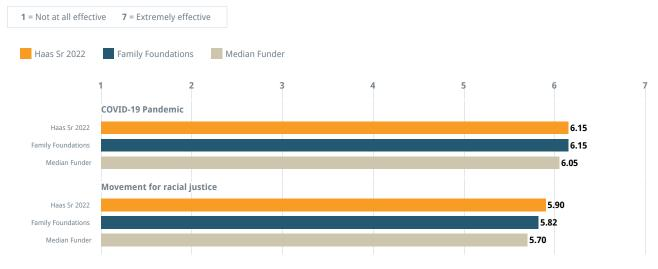
Cohort: Family Foundations Past results: on

#### Are you aware of any action the Fund has taken in response to the movement for racial justice?



Cohort: Family Foundations Past results: on

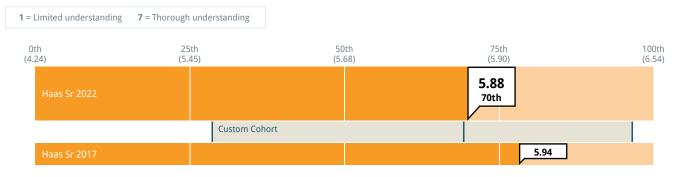
#### How would you rate the effectiveness of the Fund's response to the following:



Cohort: Family Foundations Past results: on

#### **Contextual Understanding**

#### How well does the Fund understand the social, cultural, or socioeconomic factors that affect your work?

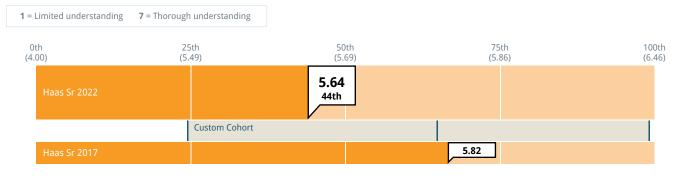


Cohort: Custom Cohort Past results: on Subgroup: None

In the following questions, we use the phrase "the people and communities that you serve" to refer to those your organization seeks to serve through the services and/or programs it provides.

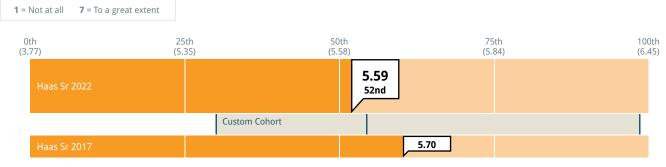
Please note that CEP recently modified the following questions. The prior questions were: "How well does the Fund understand your intended beneficiaries' needs?" and "To what extent do the Fund's funding priorities reflect a deep understanding of your intended beneficiaries' needs?" The question anchors have not been modified.

#### How well does the Fund understand the needs of the people and communities that you serve?



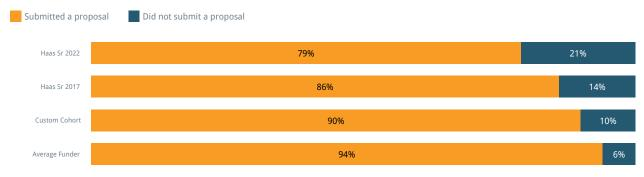
Cohort: Custom Cohort Past results: on Subgroup: None

# To what extent do the Fund's funding priorities reflect a deep understanding of the needs of the people and communities that you serve?



#### **Grant Processes**

#### Did you submit a proposal to the Fund for this grant?



Cohort: Custom Cohort Past results: on

#### **Selection Process**

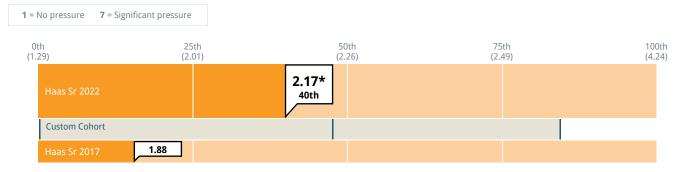
Please note that CEP recently modified the following question. The prior question text was: "How helpful was participating in the Fund's selection process in strengthening the organization/program funded by the grant?" The corresponding anchors were "not at all helpful" and "extremely helpful."

#### To what extent was the Fund's selection process a helpful opportunity to strengthen the efforts funded by the grant?



Cohort: Custom Cohort Past results: on Subgroup: None

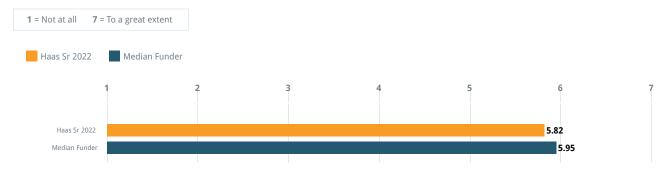
As you developed your grant proposal, how much pressure did you feel to modify your organization's priorities in order to create a grant proposal that was likely to receive funding?



Cohort: Custom Cohort Past results: on Subgroup: None

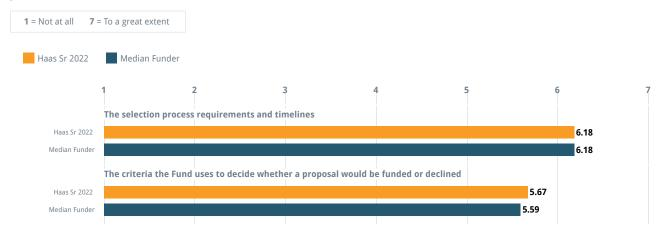
The following questions were recently added to the grantee survey and only represent comparative data from 25 funders.

#### To what extent was the Fund's selection process an appropriate level of effort given the amount of funding received?



Cohort: None Past results: on

#### To what extent was the Fund clear and transparent about:



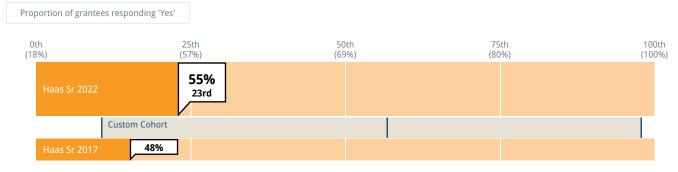
Cohort: None Past results: on

#### **Reporting and Evaluation Process**

#### **Definition of Reporting and Evaluation**

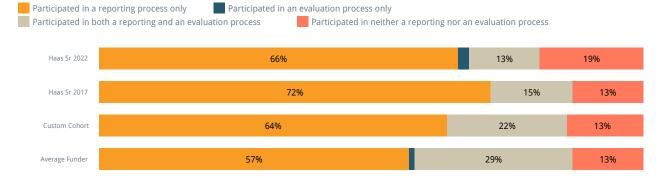
- "Reporting" Haas Sr's standard oversight, monitoring, and grant reporting.
- "Evaluation" formal activities beyond reporting undertaken by Haas Sr to assess or learn about a grant, a program, or Haas Sr's efforts.

At any point during the proposal or the grant period, did the Fund and your organization exchange ideas regarding how your organization would assess the results of the work funded by this grant?



Cohort: Custom Cohort Past results: on Subgroup: None

#### **Participation in Reporting and/or Evaluation Processes**

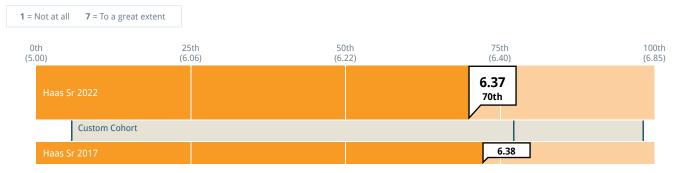


**Cohort:** Custom Cohort Past results: on

#### **Reporting Process**

The following questions were only asked of grantees that indicated having participated in a reporting process. See the "Reporting and Evaluation Process" page for data on the proportion of grantees participating in this process.

#### To what extent was the Fund's reporting process straightforward?



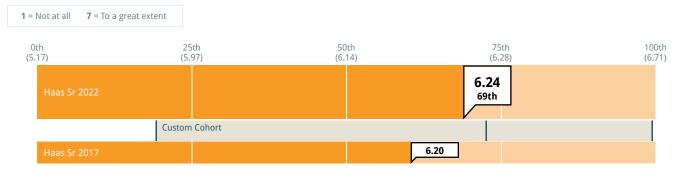
Cohort: Custom Cohort Past results: on Subgroup: None

#### To what extent was the Fund's reporting process adaptable, if necessary, to fit your circumstances?

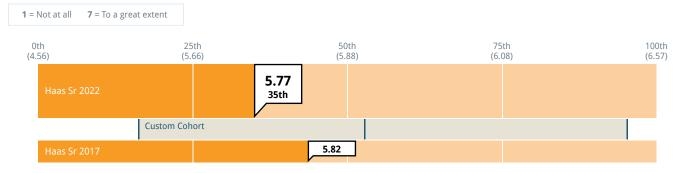


Cohort: Custom Cohort Past results: on Subgroup: None

# To what extent was the Fund's reporting process relevant, with questions and measures pertinent to the work funded by this grant?



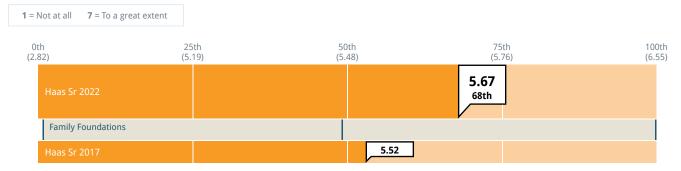
#### To what extent was the Fund's reporting process a helpful opportunity for you to reflect and learn?



#### **Evaluation Process**

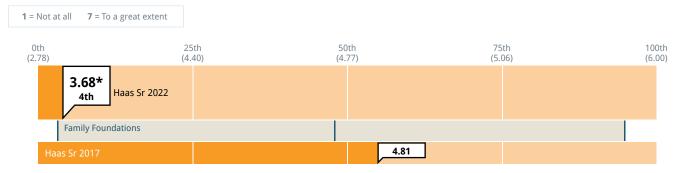
The following questions were only asked of grantees that indicated having participated in an evaluation process. See the "Reporting and Evaluation Process" page for data on the proportion of grantees participating in this process.

#### To what extent did the evaluation incorporate input from your organization in the design of the evaluation?



Cohort: Family Foundations Past results: on Subgroup: None

#### To what extent did the evaluation result in your organization making changes to the work that was evaluated?

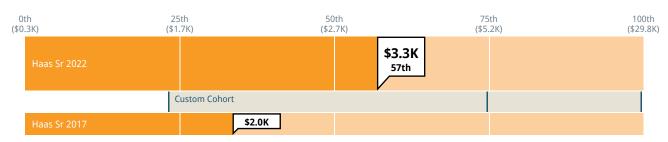


Cohort: Family Foundations Past results: on Subgroup: None

#### **Dollar Return and Time Spent on Processes**

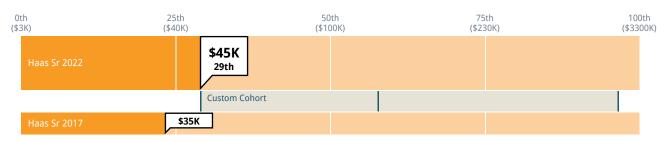
#### Dollar Return: Median grant dollars awarded per process hour required

Includes total grant dollars awarded and total time necessary to fulfill the requirements over the lifetime of the grant



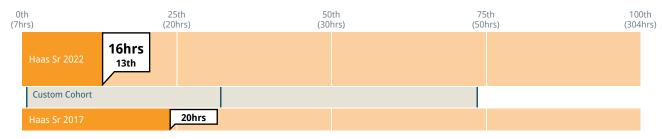
Cohort: Custom Cohort Past results: on Subgroup: None

#### **Median Grant Size**



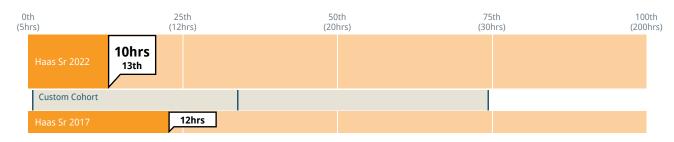
Cohort: Custom Cohort Past results: on Subgroup: None

#### Median hours spent by grantees on funder requirements over grant lifetime



# **Time Spent on Selection Process**

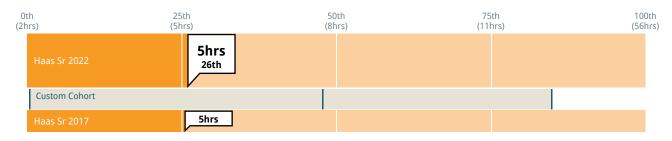
#### **Median Hours Spent on Proposal and Selection Process**



Selected Cohort: Custom Cohort					
Time Spent On Proposal And Selection Process	Haas Sr 2022	Haas Sr 2017	Average Funder	Custom Cohort	
1 to 9 hours	41%	34%	23%	33%	
10 to 19 hours	31%	29%	21%	24%	
20 to 29 hours	14%	19%	17%	18%	
30 to 39 hours	6%	6%	7%	6%	
40 to 49 hours	5%	7%	11%	9%	
50 to 99 hours	1%	5%	11%	6%	
100 to 199 hours	2%	0%	6%	3%	
200+ hours	0%	0%	3%	1%	

# **Time Spent on Reporting and Evaluation Process**

#### Median Hours Spent on Monitoring, Reporting and Evaluation Process Per Year



Time Spent On Manitoring Paperting And				
Time Spent On Monitoring, Reporting, And Evaluation Process (Annualized)	Haas Sr 2022	Haas Sr 2017	Average Funder	Custom Cohort
1 to 9 hours	66%	66%	54%	58%
10 to 19 hours	23%	21%	19%	21%
20 to 29 hours	6%	9%	10%	11%
30 to 39 hours	3%	1%	4%	2%
40 to 49 hours	1%	3%	3%	3%
50 to 99 hours	1%	0%	5%	3%
100+ hours	1%	1%	4%	2%

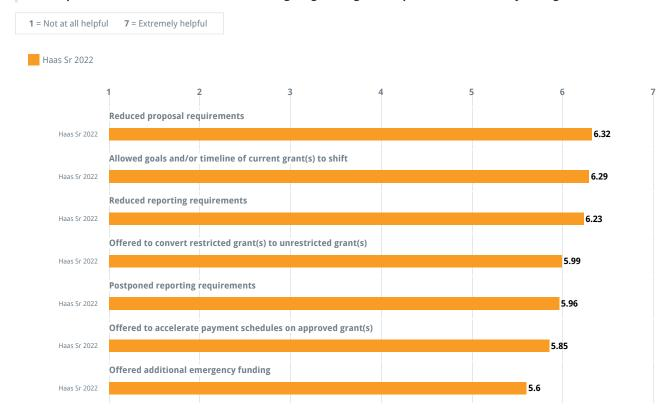
# **Customized Questions**

Walter and	Elise	Haas	Fund	Custom	Questions
------------	-------	------	------	--------	-----------

CEP included a series of Haas Sr-specific customized questions in Haas Sr's grantee survey. The following pages outline grantees' responses to those questions.

#### COVID-19

#### How helpful have these Fund actions been in mitigating the negative impacts of COVID-19 on your organization?



Cohort: None Past results: on

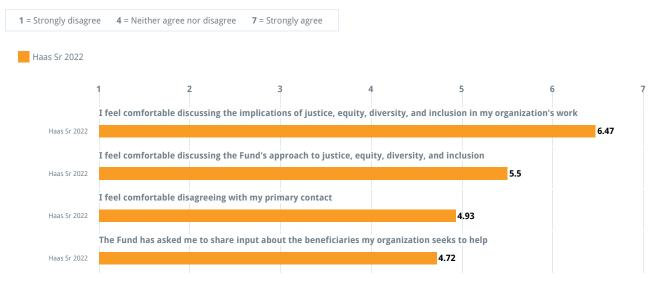
#### The Fund's COVID-19 response:



Cohort: None Past results: on

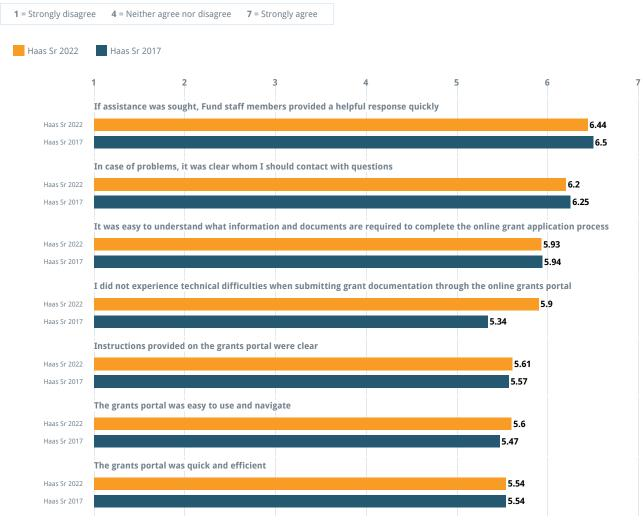
# Justice, Equity, Diversity, and Inclusion

## To what extent do you agree or disagree with the following statements:



#### **Online Grants Portal**

Based on your experience using the online grants portal, how strongly do you agree or disagree with the following statements:

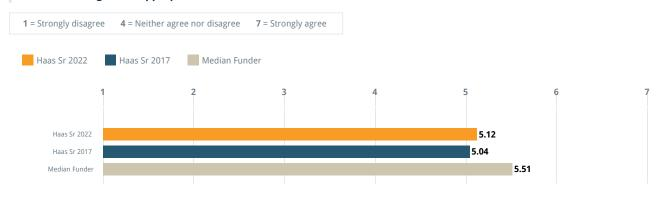


## **Grantmaking Characteristics**

How strongly do you agree or disagree with the following statements:

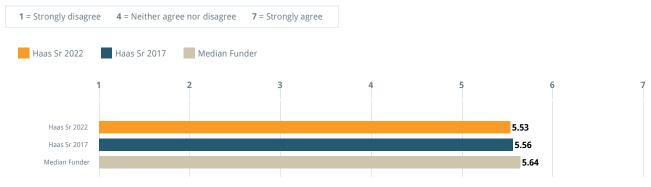
In order to achieve the specific results my organization expects to achieve through this grant...

#### The size of the grant is appropriate



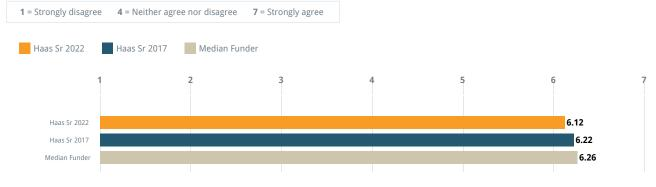
Cohort: None Past results: on

### The length of the grant commitment is appropriate



Cohort: None Past results: on

#### The type of the grant (e.g., program, operating, capital, etc.) is appropriate

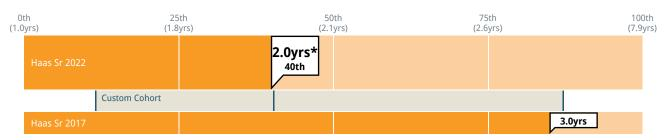


### **Contextual Data**

Please note that all information below is based on self-reported data from grantees.

# **Grantmaking Characteristics**

## **Average Grant Length**



Cohort: Custom Cohort Past results: on Subgroup: None

Selected Cohort: Custom Cohort					
Length of Grant Awarded	Haas Sr 2022	Haas Sr 2017	Average Funder	Custom Cohort	
0 - 1.99 years	61%	60%	48%	47%	
2 - 2.99 years	31%	21%	22%	32%	
3 - 3.99 years	5%	4%	19%	13%	
4 - 4.99 years	0%	0%	3%	2%	
5 - 50 years	3%	15%	8%	6%	

Selected Cohort: None		
Proportion of Unrestricted Funding	Haas Sr 2022	Average Funder
No, this funding was not restricted to a specific use (i.e. general operating, core support)	45%	26%
Yes, this funding was restricted to a specific use (e.g. supported a specific program, project, capital need, etc.)	55%	74%

### **Grant Size**

Selected Cohort: Custom Cohort					
Grant Amount Awarded	Haas Sr 2022	Haas Sr 2017	Median Funder	Custom Cohort	
Median grant size	\$45K	\$35K	\$100K	\$138.5K	

Selected Cohort: Custom Cohort					
Grant Amount Awarded	Haas Sr 2022	Haas Sr 2017	Average Funder	Custom Cohort	
Less than \$10K	0%	10%	9%	1%	
\$10K - \$24K	12%	17%	12%	8%	
\$25K - \$49K	37%	39%	12%	12%	
\$50K - \$99K	22%	19%	15%	18%	
\$100K - \$149K	17%	7%	9%	14%	
\$150K - \$299K	9%	6%	16%	21%	
\$300K - \$499K	1%	1%	9%	12%	
\$500K - \$999K	0%	0%	8%	7%	
\$1MM and above	0%	0%	9%	7%	

Selected Cohort: Custom Cohort					
Median Percent of Budget Funded by Grant (Annualized)	Haas Sr 2022	Haas Sr 2017	Median Funder	Custom Cohort	
Size of grant relative to size of grantee budget	2%	2%	4%	2%	

# **Grantee Characteristics**

Selected Cohort: Custom Cohort					
Operating Budget of Grantee Organization	Haas Sr 2022	Haas Sr 2017	Median Funder	Custom Cohort	
Median Budget	\$2.2M	\$1.4M	\$1.5M	\$3.2M	

	Selected Cohort: Custom Cohort					
Haas Sr 2022	Haas Sr 2017	Average Funder	Custom Cohort			
2%	7%	8%	2%			
16%	22%	18%	10%			
13%	14%	13%	12%			
41%	31%	30%	35%			
19%	17%	18%	27%			
8%	8%	12%	14%			
	2% 16% 13% 41%	2%     7%       16%     22%       13%     14%       41%     31%       19%     17%	2%     7%     8%       16%     22%     18%       13%     14%     13%       41%     31%     30%       19%     17%     18%			

# **Funding Relationship**

Selected Cohort: Custom Cohort					
Funding Status	Haas Sr 2022	Haas Sr 2017	Median Funder	Custom Cohort	
Percent of grantees currently receiving funding from the Fund	80%	93%	82%	88%	

Selected Cohort: Custom Cohort					
Haas Sr 2022	Haas Sr 2017	Average Funder	Custom Cohort		
20%	17%	29%	22%		
62%	73%	54%	67%		
18%	10%	18%	12%		
	20%	20% 17% 62% 73%	20%     17%     29%       62%     73%     54%		

# **Funder Characteristics**

Selected Cohort: Custom Cohort					
Financial Information	Haas Sr 2022	Haas Sr 2017	Median Funder	Custom Cohort	
Total assets	\$278.5M	\$213M	\$257.8M	\$278M	
Total giving	\$13.9M	\$11.6M	\$19M	\$17.8M	

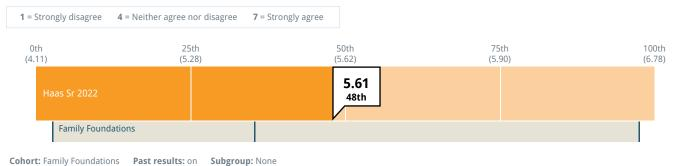
Selected Cohort: Custom Cohort					
Funder Staffing	Haas Sr 2022	Haas Sr 2017	Median Funder	Custom Cohort	
Total staff (FTEs)	10	10	17	13	
Percent of staff who are program staff	80%	100%	43%	46%	

Selected Cohort: Custom Cohort					
Grantmaking Processes	Haas Sr 2022	Haas Sr 2017	Median Funder	Custom Cohort	
Proportion of grants that are invitation-only	86%	28%	50%	98%	
Proportion of grantmaking dollars that are invitation-only	86%	9%	64%	99%	

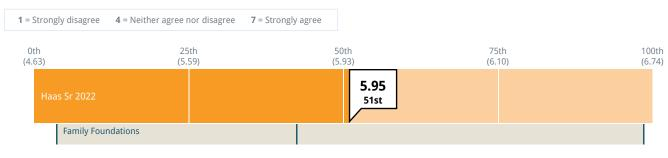
#### Justice, Equity, Diversity, Inclusion and Grantee Demographics

Please rate the extent to which you agree or disagree with the following statements about diversity, equity, and inclusion:

### The Fund has clearly communicated what justice, equity, diversity, and inclusion means for its work

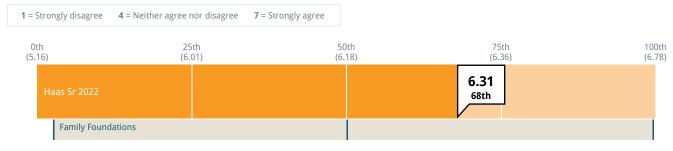


Overall, the Fund demonstrates an explicit commitment to justice, equity, diversity, and inclusion in its work

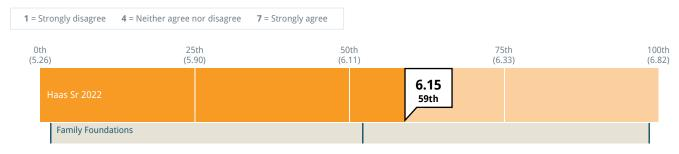


Cohort: Family Foundations Past results: on Subgroup: None

### Overall, most staff I have interacted with at the Fund embody a strong commitment to justice, equity, diversity, and inclusion



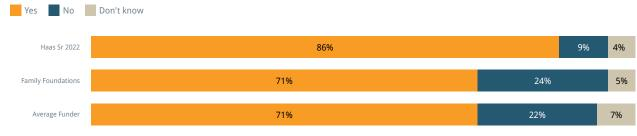
### I believe that the Fund is committed to combatting racism



Cohort: Family Foundations Past results: on Subgroup: None

# **Primary Beneficiary of Grant**

## Are the efforts funded by this grant primarily meant to benefit historically disadvantaged groups?

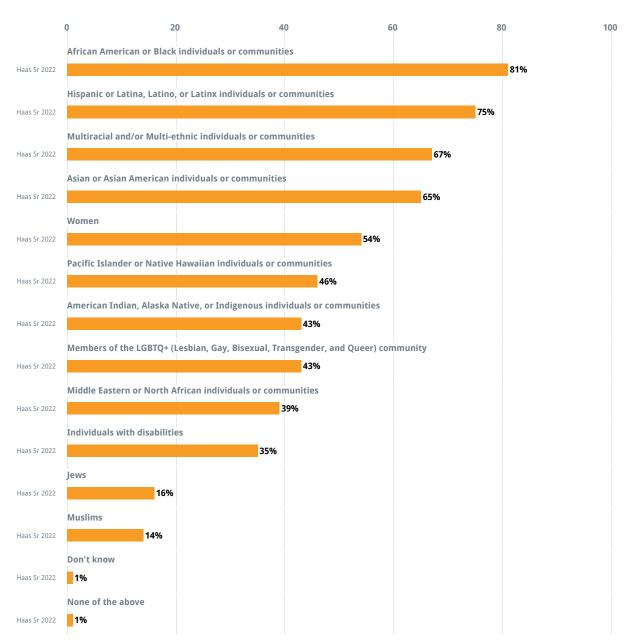


Cohort: Family Foundations Past results: on

The following question is asked only of grantees who answer "yes" to the question above.

### Specifically, are any of the following populations the primary intended beneficiaries of the efforts funded by this grant?





### **Respondent Demographics**

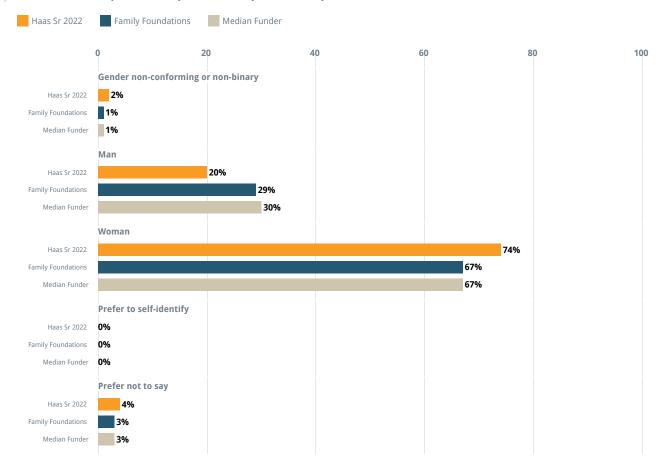
Note: Survey questions about respondents' demographics were recently modified or added to match best practices, and depict comparative data from over 50 funders in the dataset. Demographic questions related to grantees' POC and racial/ethnic identity are only asked of respondents in the United States.

Survey language and response options for questions about race and ethnicity are guided by best practices shared by National Institutes of Health, Pew Research Center, Psi Chi Journal of Psychological Research, and the US Census Bureau.

Survey language and response options for questions about gender and LGBTQ+ identity are guided by best practices shared by Funders For LGBTQ Issues, HRC Foundation's Welcoming Schools, and the Williams Institute of the University of California – Los Angeles School of Law.

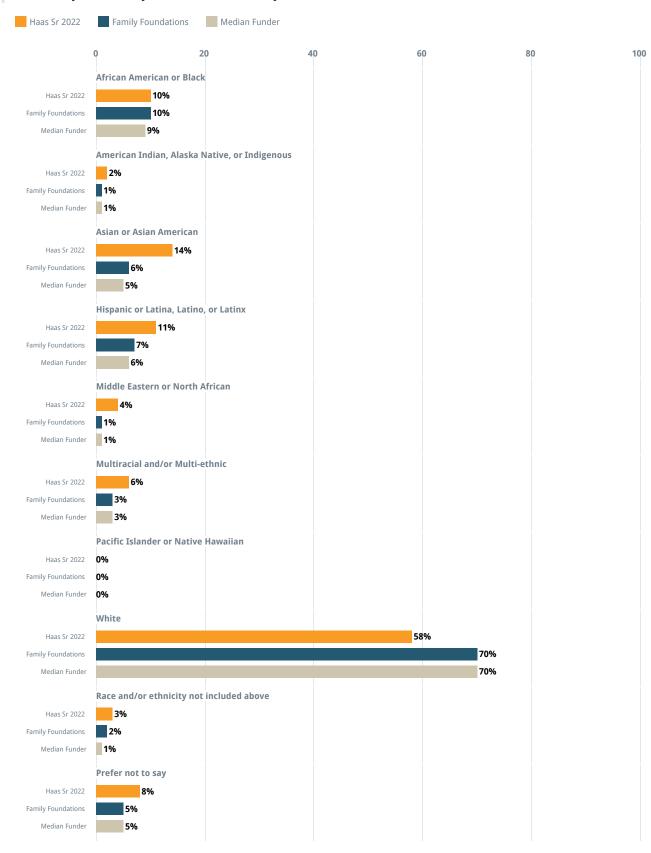
Survey respondents are asked to share their gender identities in a check-all-that-apply question. Each chart has the option of showing the average ratings of respondents who selected only "man," only "woman," multiple gender identities, "gender non-conforming or non-binary," "prefer to self-identify," and "prefer not to say" - as long as that response option had at least 10 respondents.

#### Please select the option that represents how you describe yourself:



Cohort: Family Foundations Past results: on

#### How would you describe your race and/or ethnicity?



Cohort: Family Foundations Past results: on

Selected Cohort: None		
Do you identify as a person of color?	Haas Sr 2022	Average Funder
Yes	36%	22%
No	56%	73%
Prefer not to say	7%	5%

Selected Cohort: None		
Are you transgender?	Haas Sr 2022	Average Funder
Yes	2%	1%
No	94%	96%
Prefer not to say	4%	3%

Selected Cohort: None		
Do you identify as a member of the LGBTQ+ (Lesbian, Gay, Bisexual, Transgender, and Queer) community?	Haas Sr 2022	Average Funder
Yes	24%	11%
No	70%	84%
Prefer not to say	7%	5%

Selected Cohort: None		
Do you have a disability?	Haas Sr 2022	Average Funder
Yes	8%	5%
No	84%	90%
Prefer not to say	8%	4%

# **Respondent Job Title**

Job Title of Respondents	Haas Sr 2022	Haas Sr 2017	Average Funder	Custom Cohort
Executive Director/CEO	40%	39%	47%	47%
Other Senior Team (i.e., reporting to Executive Director/CEO)	24%	10%	18%	15%
Project Director	4%	4%	13%	10%
Development Staff	27%	18%	9%	13%
Volunteer	0%	1%	1%	0%
Other	4%	8%	5%	4%

# **Additional Survey Information**

On many questions in the grantee survey, grantees are allowed to select "don't know" or "not applicable" if they are not able to provide an alternative answer. In addition, some questions in the survey are only displayed to a select group of grantees for which that question is relevant based on a previous response.

As a result, there are some measures where only a subset of responses is included in the reported results. The table below shows the number of responses included on each of these measures. The total number of respondents to Haas Sr's grantee survey was 206.

Question Text	Number of Responses
Overall, how would you rate the Fund's impact on your field?	176
How well does the Fund understand the field in which you work?	187
To what extent has the Fund advanced the state of knowledge in your field?	114
To what extent has the Fund affected public policy in your field?	82
Overall, how would you rate the Fund's impact on your local community?	178
How well does the Fund understand the local community in which you work?	184
How well does the Fund understand the social, cultural, or socioeconomic factors that affect your work?	200
How well does the Fund understand your organization's strategy and goals?	191
How consistent was the information provided by different communication resources, both personal and written, that you used to learn about the Fund?	173
How well do you understand the way in which the work funded by this grant fits into the Fund's broader efforts?	191
How often do/did you have contact with your program officer during this grant?	206
Who most frequently initiated the contact you had with your program officer during this grant?	195
Has your main contact at the Fund changed in the past six months?	195
Did you submit a proposal to the Fund for this grant?	203
As you developed your grant proposal, how much pressure did you feel to modify your organization's priorities in order to create a grant proposal that was likely to receive funding?	160
To what extent was the Fund's application process a helpful opportunity to strengthen the efforts funded by the grant?	173
To what extent was the Fund's application process an appropriate level of effort given the amount of funding received?	190
To what extent was the Fund clear and transparent about the application process requirements and timelines?	187
To what extent was the Fund clear and transparent about the criteria the Fund uses to decide whether an application would be funded or declined?	148
At any point during this grant, including the application process, did Fund staff visit your offices or programs?	206
Are you currently receiving funding from the Fund?	200
Which of the following best describes the pattern of your organization's funding relationship with the Fund?	200
How well does the Fund understand the needs of the people and communities that you serve?	181
To what extent do the Fund's funding priorities reflect a deep understanding of the needs of the people and communities that you serve?	175
Have you participated in a reporting or evaluation process?	197
To what extent was the Fund's reporting process Adaptable, if necessary, to fit your circumstances?	142
To what extent was the Fund's reporting process A helpful opportunity for you to reflect and learn?	153
To what extent was the Fund's reporting process Relevant, with questions and measures pertinent to the work funded by this grant?	153
To what extent was the Fund's reporting process Straightforward?	145
To what extent did the evaluation Result in you making changes to the work that was evaluated?	25
To what extent did the evaluation Incorporate your input in the design of the evaluation?	27
Did you receive any non-monetary support from the Fund during this grant period?	194
How would you describe the benefit - to your organization or work - of any non-monetary support that you received?	35

Question Text	Number of Responses
To what extent did the Fund exhibit the following during this grant Trust in your organization's staff	206
To what extent did the Fund exhibit the following during this grant Candor about the Fund's perspectives on your work	204
To what extent did the Fund exhibit the following during this grant Respectful interaction	206
To what extent did the Fund exhibit the following during this grant Compassion for those affected by your work	205
Was the funding you received restricted to a specific use?	202
Please rate the extent to which you agree or disagree with the following statements about Diversity, Equity and Inclusion:	
The Fund has clearly communicated what Diversity, Equity and Inclusion means for its work	180
Overall, the Fund demonstrates an explicit commitment to Diversity, Equity and Inclusion in its work	183
Overall, most staff I have interacted with at the Fund embody a strong commitment to Diversity, Equity and Inclusion	182
I believe that the Fund is committed to combatting racism	172
Are the efforts funded by this grant primarily meant to benefit historically disadvantaged groups?	200
Primary Intended People and/or Communities	
Are the efforts funded by this grant primarily meant to benefit historically disadvantaged groups?	200
Specifically, are any of the following the primary intended people and/or communities served by the efforts funded by this grant?	173
Custom Questions	
How helpful have these Fund actions been in mitigating the negative impacts of COVID-19 on your organization?	
Offered to convert restricted grant(s) to unrestricted grant(s)	86
Offered to accelerate payment schedules on approved grant(s)	79
Offered additional emergency funding	78
Allowed goals and/or timeline of current grant(s) to shift	117
Reduced proposal requirements	126
Reduced reporting requirements	128
Postponed reporting requirements	83
The Fund's COVID-19 response:	
Addressed differing needs exacerbated by racial disparities in its support and/or grantmaking	199
Recognized the challenges faced by our organization and its beneficiaries	199
Supported my organization's needs to support beneficiaries based on racial disparities	200
To what extent do you agree or disagree with the following statements:	
I feel comfortable discussing the implications of justice, equity, diversity, and inclusion in my organization's work	199
I feel comfortable discussing the Fund's approach to justice, equity, diversity, and inclusion	199
I feel comfortable disagreeing with my primary contact	199
The Fund has asked me to share input about the beneficiaries my organization seeks to help	196
Online Grants Portal	
The grants portal was easy to use and navigate	167
The grants portal was quick and efficient	167
Instructions provided on the grants portal were clear	168
I did not experience technical difficulties when submitting grant documentation through the online grants portal	168
It was easy to understand what information and documents are required to complete the online grant application process	168
In case of problems, it was clear whom I should contact with questions	160
If assistance was sought, Fund staff members provided a helpful response quickly	144

Question TextNumber of ResponsesHow strongly do you agree or disagree with the following statements: In order to achieve the specific results my organization expects to achieve through this grant...197The size of the grant is appropriate197The length of the grant commitment is appropriate197The type of grant (e.g., program, operating, capital, etc.) is appropriate197

#### **About CEP and Contact Information**

#### Mission:

CEP provides data, feedback, programs, and insights to help individual and institutional donors improve their effectiveness. We do this work because we believe effective donors, working collaboratively and thoughtfully, can profoundly contribute to creating a better and more just world.

#### Vision:

We seek a world in which pressing social needs are more effectively addressed.

We believe improved performance of philanthropic funders can have a profoundly positive impact on nonprofit organizations and the people and communities they serve.

Although our work is about measuring results, providing useful data, and improving performance, our ultimate goal is improving lives. We believe this can only be achieved through a powerful combination of dispassionate analysis and passionate commitment to creating a better society.

#### **About the GPR**

Since 2003, the Grantee Perception Report® (GPR) has provided funders with comparative, candid feedback based on grantee perceptions. The GPR is the only grantee survey process that provides comparative data, and is based on extensive research and analysis. Hundreds of funders of all types and sizes have commissioned the GPR, and tens of thousands of grantees have provided their perspectives to help funders improve their work. CEP has surveyed grantees in more than 150 countries and in 8 different languages.

The GPR's quantitative and qualitative data helps foundation leaders evaluate and understand their grantees' perceptions of their effectiveness, and how that compares to their philanthropic peers.

#### **Contact Information**

Alice Mei, Associate Manager, Assessment and Advisory Services alicem@cep.org

Nina Groleger, Analyst, Assessment and Advisory Services ninag@cep.org